

## PSBD2NE30V02

# Schottky Barrier diode

#### Feature

- Ultra Small mold type. DFN-2
- Low I<sub>R</sub>
- High reliability.

#### **Applications**

Low current rectification

### Construction

Silicon epitaxial planar

### **Mechanical Characteristics**

- Lead finish:100% matte Sn(Tin)
- Mounting position: Any
- > Qualified max reflow temperature:260°C
- Device meets MSL 1 requirements
- Pure tin plating: 7 ~ 17 um
- ➢ Pin flatness:≤3mil

### Electrical characteristics per line@25°C

| Parameter       | Symbol         | Min. | Тур. | Max. | Unit | Conditions            |
|-----------------|----------------|------|------|------|------|-----------------------|
| Forward voltage | V <sub>F</sub> | -    | -    | 0.6  | V    | I <sub>F</sub> =200mA |
| Reverse current | I <sub>R</sub> | -    | -    | 2    | μΑ   | V <sub>R</sub> =10V   |

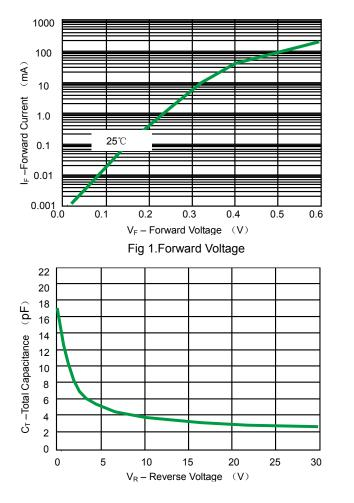
### Absolute maximum rating@25℃

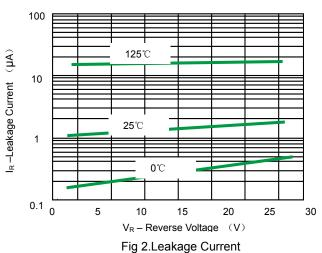
| Parameter                              | Symbol           | limits      | Unit |
|--|------------------|-------------|------|
| Reverse voltage (DC)                   | V <sub>RM</sub>  | 30          | V    |
| Average rectified forward current      | lo               | 200         | mA   |
| Forward current surge peak (60Hz 1cyc) | I <sub>FSM</sub> | 1           | A    |
| Operating Junction temperature Range   | Tj               | -55 to 125  | °C   |
| Storage temperature                    | T <sub>stg</sub> | -40 to +125 | °C   |

# Schottky Barrier diode

### PSBD2NE30V02

## **Typical Characteristics**

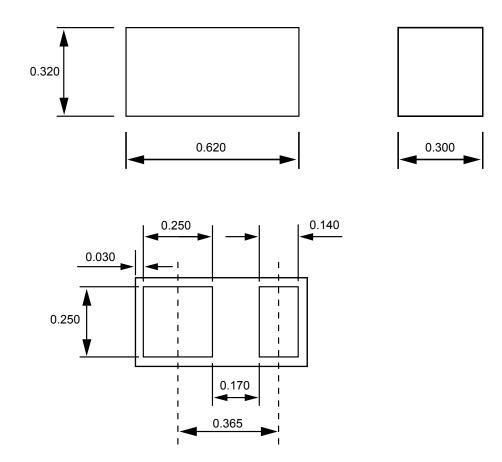




# Schottky Barrier diode

## PSBD2NE30V02

## Product dimension (DFN-2)(0201)



Unit:mm

#### **IMPORTANT NOTICE**

*Q* and **Prisemi** are registered trademarks of **Prisemi Electronics Co., Ltd (P**risemi), Prisemi reserves the right to make changes without further notice to any products herein. Prisemi makes no warranty, representation or guarantee regarding the suitability of its products for any particular purpose, nor does Prisemi assume any liability arising out of the application or use of any product or circuit, and specifically disclaims any and all liability, including without limitation special, consequential or incidental damages. "Typical" parameters which may be provided in Prisemi data sheets and/or specifications can and do vary in different applications and actual performance may vary over time. All operating parameters, including "Typicals" must be validated for each customer application by customer's technical experts. Prisemi does not convey any license under its patent rights nor the rights of others. The products listed in this document are designed to be used with ordinary electronic equipment or devices, Should you intend to use these products with equipment or devices which require an extremely high level of reliability and the malfunction of with would directly endanger human life (such as medical instruments, aerospace machinery, nuclear-reactor controllers, fuel controllers and other safety devices), please be sure to consult with our sales representative in advance.

Website: http://www.prisemi.com For additional information, please contact your local Sales Representative. ©Copyright 2009, Prisemi Electronics Prisemi<sup>®</sup> is a registered trademark of Prisemi Electronics. All rights are reserved.