

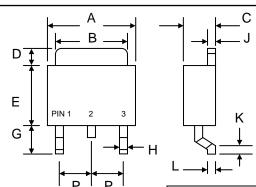
MBRD1520CT – MBRD15100CT

15A SURFACE MOUNT DUAL SCHOTTKY BARRIER RECTIFIER



Features

- Schottky Barrier Chip
- Guard Ring Die Construction for Transient Protection
- High Surge Current Capability
- Low Power Loss, High Efficiency
- Ideally Suited for Automatic Assembly
- For Use in Low Voltage, High Frequency Inverters, Free Wheeling, and Polarity Protection Applications



Mechanical Data

Case: DPAK/TO-252, Molded Plastic

• Terminals: Plated Leads Solderable per

MIL-STD-202, Method 208

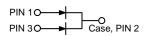
Polarity: See Diagram

• Weight: 0.3 grams (approx.)

Mounting Position: Any

Marking: Device Code, See Page 3

Lead Free: For RoHS / Lead Free Version,
Add "-LF" Suffix to Part Number, See Page 4



DPAK/TO-252					
Dim	Min	Max			
Α	6.05	6.65			
В	5.05	5.55			
С	2.25	2.40			
D	1.05	1.25			
E	5.48	6.08			
G	2.55	3.00			
Н	0.55	0.90			
J	0.49 0.55				
K	0.95 1.25				
L	0.49 0.55				
Р	2.30 Typical				
All Dimensions in mm					

www.wontop.com

Maximum Ratings and Electrical Characteristics @TA=25°C unless otherwise specified

Single Phase, half wave, 60Hz, resistive or inductive load. For capacitive load, derate current by 20%.

Characteristic	Symbol	MBRD 1520CT	MBRD 1530CT	MBRD 1540CT	MBRD 1545CT	MBRD 1550CT	MBRD 1560CT	MBRD 1580CT	MBRD 15100CT	Unit
Peak Repetitive Reverse Voltage Working Peak Reverse Voltage DC Blocking Voltage	Vrrm Vrwm Vr	20	30	40	45	50	60	80	100	٧
RMS Reverse Voltage	VR(RMS)	14	21	28	28	35	42	56	70	V
Average Rectified Output Current Total Device @T _C = 125°C Per Diode	lo	15 7.5						Α		
Non-Repetitive Peak Forward Surge Current 8.3ms Single Half Sine-Wave Superimposed on Rated Load (JEDEC Method)	IFSM	100				Α				
Forward Voltage per diode @I _F = 7.5A	VFM	0.55		0.75		0.85		V		
Peak Reverse Current $@T_J = 25^{\circ}C$ At Rated DC Blocking Voltage $@T_J = 100^{\circ}C$	IRM	0.2 45			mA					
Typical Junction Capacitance (Note 1)	Cı	500 350					pF			
Thermal Resistance, Junction to Ambient (Note 2) Thermal Resistance, Junction to Case (Note 2)	R JA R JC	70 2.4							°C/W	
Operating and Storage Temperature Range	ТJ, Tsтg	-55 to +150						°C		

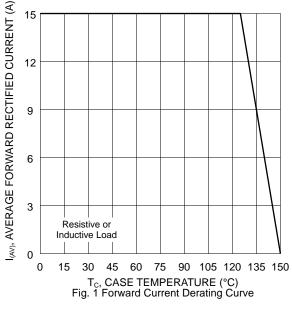
Note: 1. Measured at 1.0 MHz and applied reverse voltage of 4.0 V DC.

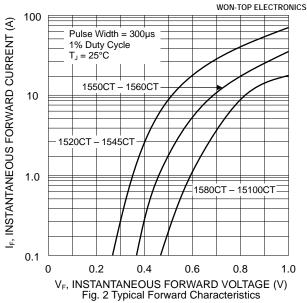
2. Mounted on FR-4 PC board with minimum recommended pad layout per diode.

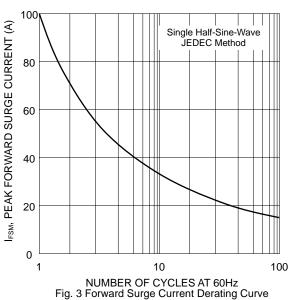
© Won-Top Electronics Co., Ltd. Revision: September, 2012

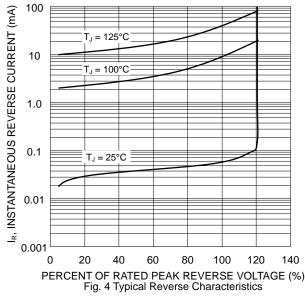
MBRD1520CT – MBRD15100CT

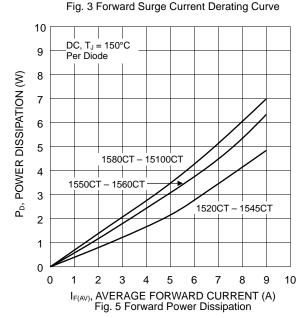


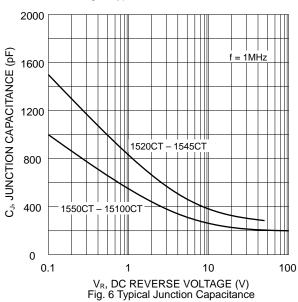














MBRD1520CT – MBRD15100CT

MARKING INFORMATION

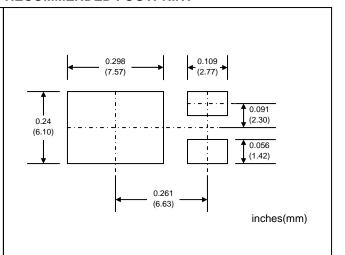
RECOMMENDED FOOTPRINT



B15xxCT = Device Number

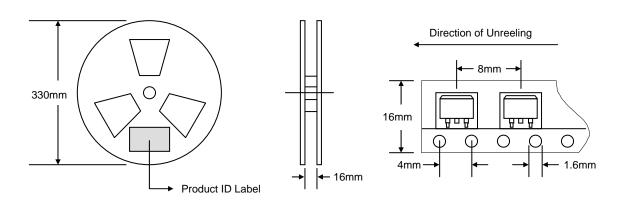
хx = 20, 30, 40, 45, 50, 60, 80 or 100

Polarity = As Marked on Body



PACKAGING INFORMATION





Reel Diameter (mm)	Quantity (PCS)	Inner Box Size L x W x H (mm)	Quantity (PCS)	Carton Size L x W x H (mm)	Quantity (PCS)	Approx. Gross Weight (KG)
330	2,500	340 x 337 x 45	5,000	370 x 370 x 420	40,000	18.0

Note: 1. Paper reel, white or gray color.

2. Components are packed in accordance with EIA standard 481-1 and 481-2.

© Won-Top Electronics Co., Ltd. Revision: September, 2012 www.wontop.com



ORDERING INFORMATION

Product No.	Package Type	Shipping Quantity
MBRD1520CT-T3	DPAK	2500/Tape & Reel
MBRD1530CT-T3	DPAK	2500/Tape & Reel
MBRD1540CT-T3	DPAK	2500/Tape & Reel
MBRD1545CT-T3	DPAK	2500/Tape & Reel
MBRD1550CT-T3	DPAK	2500/Tape & Reel
MBRD1560CT-T3	DPAK	2500/Tape & Reel
MBRD1580CT-T3	DPAK	2500/Tape & Reel
MBRD15100CT-T3	DPAK	2500/Tape & Reel

- Shipping quantity given is for minimum packing quantity only. For minimum order quantity, please consult the Sales Department.
- To order RoHS / Lead Free version (with Lead Free finish), add "-LF" suffix to part number above. For example, MBRD1520CT-T3-LF.

WON-TOP ELECTRONICS and are registered trademarks of Won-Top Electronics Co., Ltd (WTE). WTE has checked all information carefully and believes it to be correct and accurate. However, WTE cannot assume any responsibility for inaccuracies. Furthermore, this information does not give the purchaser of semiconductor devices any license under patent rights to manufacturer. WTE reserves the right to change any or all information herein without further notice.

WARNING: DO NOT USE IN LIFE SUPPORT EQUIPMENT. WTE power semiconductor products are not authorized for use as critical components in life support devices or systems without the express written approval.

Won-Top Electronics Co., Ltd. No. 44 Yu Kang North 3rd Road,

Chine Chen Dist., Kaohsiung 806, Taiwan **Phone:** 886-7-822-5408 or 886-7-822-5410

Fax: 886-7-822-5417 Email: sales@wontop.com Internet: http://www.wontop.com

We power your everyday.